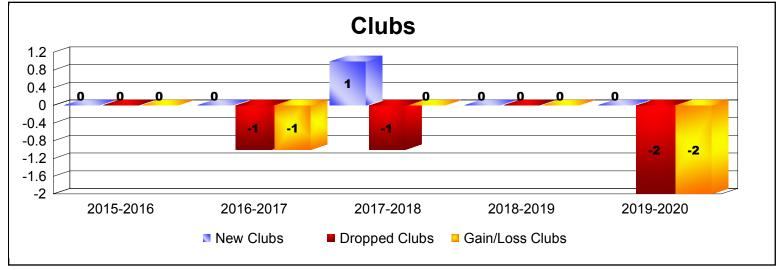
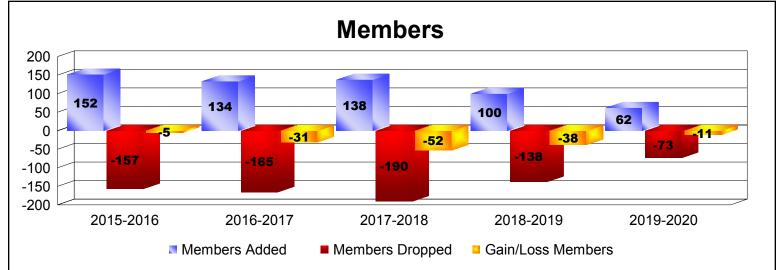
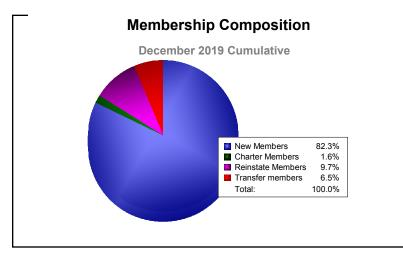
District 11 A2

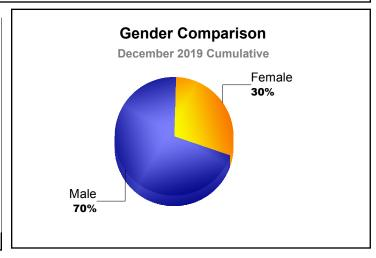
As of December 2019 Cumulative

Year	New Clubs	Dropped Clubs	Gain/ Loss Clubs	New Members	Charter Members	Reinstate Members	Transfer Members	Total Member Added	Total Members Dropped	Gain/ Loss Members
2015-2016	0	0	0	138	1	10	3	152	-157	-5
2016-2017	0	-1	-1	113	0	9	12	134	-165	-31
2017-2018	1	-1	0	84	26	10	18	138	-190	-52
2018-2019	0	0	0	84	2	13	1	100	-138	-38
2019-2020	0	-2	-2	51	1	6	4	62	-73	-11
Average	0	-1	-1	94	6	10	8	117	-145	-27









MBR0065 Page 1 of 1 1/6/2020 4:31:26AM